Metamaterials



Implementing Quantum Search Algorithm with Metamaterials

Weixuan Zhang, Kaiyang Cheng, Chao Wu, Yi Wang, Hongqiang Li,* and Xiangdong Zhang*

Metamaterials, artificially structured electromagnetic (EM) materials, have enabled the realization of many unconventional EM properties not found in nature, such as negative refractive index, magnetic response, invisibility cloaking, and so on. Based on these man-made materials with novel EM properties, various devices are designed and realized. However, quantum analog devices based on metamaterials have not been achieved so far. Here, metamaterials are designed and printed to perform quantum search algorithm. The structures, comprising of an array of 2D subwavelength air holes with different radii perforated on the dielectric layer, are fabricated using a 3D-printing technique. When an incident wave enters in the designed metamaterials, the profile of beam wavefront is processed iteratively as it propagates through the metamaterial periodically. After $\approx \sqrt{N}$ roundtrips, precisely the same as the efficiency of quantum search algorithm, searched items will be found with the incident wave all focusing on the marked positions. Such a metamaterial-based quantum searching simulator may lead to remarkable achievements in wave-based signal processors.

In recent years, many efforts have been devoted to the design and realization of metamaterials since the experimental demonstration of negative refraction in 2001.[1] After nearly 20 years of research, different types of metamaterials from microwave to visible frequencies have been fabricated, such as negative index metamaterials,[1-6] artificial magnetism metamaterials, [7,8] transformation optics metamaterials, [9-11] hyperbolic metamaterials, [12,13] active metamaterials, [14-16] nonlinear

Dr. W. Zhang, Prof. X. Zhang Beijing Key Laboratory of Nanophotonics and Ultrafine Optoelectronic Systems School of Physics Beijing Institute of Technology 100081 Beijing, China E-mail: zhangxd@bit.edu.cn Dr. K. Cheng, Dr. C. Wu, Dr. Y. Wang, Prof. H. Li The Institute of Dongguan-Tongji University Dongguan, Guangdong 523808, China E-mail: hqlee@tongji.edu.cn

Dr. K. Cheng, Dr. C. Wu, Dr. Y. Wang, Prof. H. Li School of Physics Science and Engineering Tongji University

Shanghai 200092, China

The ORCID identification number(s) for the author(s) of this article can be found under https://doi.org/10.1002/adma.201703986.

DOI: 10.1002/adma.201703986

metamaterials, [17] quantum metamaterials,[18-20] and so on.[21-27] Recently, the concept of "computational metamaterials" has been proposed.^[28–33] Mathematical operations, such as spatial differentiation, integration, and convolution, can be performed by using designed metamaterial blocks. The dimension at wavelength scale of such kind of computing machines offers the possibility of miniaturized fullwave computing systems that are several orders of magnitude thinner than conventional bulky lens-based optical processors.

On the other hand, quantum computation has been the focus of numerous studies and is expected to play an important role in future information processing since it outperforms classical computation at many tasks.[34] The excitement over quantum computation is based on just a few algorithms, the best known being Shor's factorization algorithm[35]

and Grover's search algorithm.[36] The latter is extremely important, both from a fundamental standpoint, as it is usually more efficient than the best classical algorithm, and from a practical standpoint, because fast searching is central to solving difficult problems. Up to now, Grover's search algorithm has been implemented under many standard circuit models, such as optical experiments, [37,38] NMR systems, [39,40] trapped ion, [41] and so on. The problem is whether Grover's search algorithm can be performed by using designed metamaterials. In this work, we numerically and experimentally demonstrate the implementation of Grover's search algorithm through dielectric metamaterials at microwave frequencies.

The general protocol is graphically shown in Figure 1a with different colors being used to distinguish the structural regions that perform different functions. In this metamaterial-based searching protocol, the electric field amplitude of the incident microwave "E(y)" is recognized as the probability amplitude of the equivalent quantum state, spatial positions "y" are used to label the items in the database, and the maximum number of the database is fixed by the full width at half-maximum (FWHM) "D" of the incident intensity profile with near-Gaussian distribution. The designed metamaterial is comprised of four cascaded subblocks: an oracle subblock (red area, $U_{\rm m}$), two Fourier transform subblocks (green areas, F), and a phase plate subblock (blue area, U_0). The role of the oracle subblock is to mark the targeted item (red arrow) $|y = m\rangle$

www.advmat.de

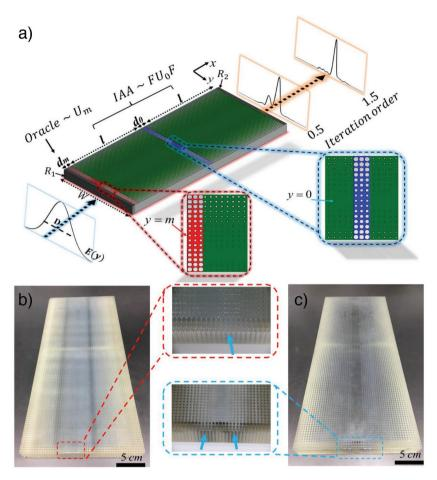


Figure 1. Schematic of the metamaterials implementing quantum search algorithm. a) The general protocol of simulating quantum searching arithmetic with metamaterial. b,c) The photographs of the first and second metamaterial samples fabricated by using 3D-printing technology. The two amplifying images plot the marked positions of oracle blocks. In order to reduce the influence of the optical diffraction, a gradually varied phase profile is used between the positions of the targeted items $(0.5\pi \, \text{phase})$ and surrounding areas $(0\pi \, \text{phase})$.

by imprinting a spatially dependent phase profile on the incident beam, $E(y) - E(y) \exp(i2\pi \sqrt{\varepsilon_{\rm m}(y)} d_{\rm m}/\lambda_0)$, where λ_0 is the wavelength of the incident beam in vacuum, and $d_{\rm m}$ and $\varepsilon_{\rm m}(y)$ are the length and effective permittivity of the subblock, respectively. Here, 0.5π phase transition is added in the narrow area around the tagged items and 0π phase transition elsewhere. A combination of two Fourier transform subblocks and the phase plate subblock can convert the phase difference marked by the oracle subblock into amplitude information by the sequences $\approx FU_0F$, which is similar to the "inversion-about-average" operation (IAA) of the original quantum search algorithm.[36] Here, the Walsh-Hadamard transform is replaced by the Fourier transform.[37] Two Fourier transform subblocks, which perform the Fourier transform on the optical wavefront, can be implemented by the grade-index (GRIN) metamaterials.^[28] The corresponding permittivities of the GRIN subblocks can be expressed as $\varepsilon_g(y) = \varepsilon_c[1 - (\pi/2l)^2y^2], |y| \le W$, where W and l are the width and length of the GRIN block, respectively, and $\varepsilon_{\rm c}$ is the permittivity at the central plane ($\varepsilon_{\rm g}(\gamma=0)$). The phase plate subblock, which imprints a phase profile in the frequency plane, $\approx \exp(i2\pi\sqrt{\varepsilon_0(\gamma)}d_0/\lambda_0)$, can be performed by the properly designed metascreen like the oracle subblock, except for the items with 0.5π phase transition being moved to the positions around $\gamma=0$ (blue arrow). Similarly, d_0 and $\varepsilon_0(\gamma)$ are the length and effective permittivity of the phase plate subblock, respectively. When two reflectors $(R_1$ and $R_2)$ are fixed at both ends of the structure, the incident pulse will travel back and forth within the cavity, each roundtrip representing one iteration of the search algorithm. After a few iterations, the optical fields are completely concentrated on the searched positions and the marked items are proven to be found.

The above designed cascaded subblocks can be realized by drilling 2D subwavelength holes array with different radii on a single piece of dielectric layer based on the effective medium theory (see the Supporting Information). In this condition, the specific distribution of air holes on each subblock can be engineered to implement its particular function. It is worth noting that our design principle is consistent with ref. [37] where the Grover's search algorithm has been realized in lens-based optical systems. The important difference is that all optical elements used in our design are integrated on a single metamaterial, which provides the possibility of highly compact, potentially integrable architectures within much smaller volume.

Our metamaterial is fabricated with a resolution at 0.016 mm, i.e., ≈one-thousand of operational wavelength, by using 3D-printing technology, which has wide applications in many domains, such as biomedical applications and engineering. [42] Through the reasonable design based on the effective

medium theory, the air holes can be fabricated precisely with 3D-printing technology, which plays a key role in implementing the searching process with quantum efficiency. The modeling material considered here is veroclear810, which is a kind of transparent material with the relative permittivity being 3.0 at the operating wavelength λ_0 = 1.55 cm. The basic idea disclosed in the present paper can also be applied, in principle, to any wavelength of interest, depending on the material parameters and the dimensions. Hence, in optical and near-infrared frequencies, metamaterials with chip-scale are possible to be fabricated to complete Grover's search algorithm.

The main purpose of the paper is to perform the most basic verification of implementing Grover's search algorithm with metamaterials. Consequently, the practical metamaterial is designed to perform the simplest quantum searching algorithm with only 1.5-iterations. The more complicated metamaterial, which can perform the searching process of a larger databases, can also be designed using the same method (see numerical results in the Supporting Information). However, the more sophisticated machining technology, higher detection precision, and high-frequency ultrashort pulse are needed experimentally.

www.advancedsciencenews.com



www.advmat.de

Figure 1b presents the photograph of the printed metamaterial (3 cm thick) with the corresponding parameters being $\varepsilon_c = 3.0$, $d_m = d_0 = 3a$, W = 51a and l = 57a, respectively. Here, a (≈0.4 cm) is the size of the unit cell that divides our metamaterial system into a series of small square grids. The designed GRIN block consists of 51 × 57 holes, and each hole occupies a 0.4×0.4 cm² square cell. The largest radius at the position of $y = \pm 10$ cm is 0.1904 cm, and the smallest radius at y = 0.4 cm is 0.0076 cm (0 cm at y = 0). In the case of the $U_{0(m)}$ block, it is composed of 51×3 holes, and each hole occupies the same square cell as the GRIN block. The radius at the position with 0.5π phase transition (from -5a to -3a, blue arrow) is 0.1 cm, and the radius at the position with 0π phase transition is 0.1841 cm. In order to reduce the influence of the optical diffraction, the gradually varied radius (0.118, 0.134, 0.148, 0.161, and 0.173 cm) is used between the positions of the targeted items and surrounding areas. Moreover, the designed metamaterial can also perform multiitems search, when the oracle subblock possesses more than one marked positions. In this regard, we designed the second metamaterial with the tagged items lying at two different locations (blue arrows), as shown in Figure 1c. When the searching process is completed, the incident microwaves will focus on these two tagged positions.

In order to test the efficiency of the searching scheme, we perform full-wave numerical simulations using the finite-element method (COMSOL Multiphysics). **Figure 2**a shows the snapshot of the electric field intensity throughout the first metamaterial with the input function being $E(y) = \exp(-y^2/20)$. In this case, the FWHM value of the incident intensity equals D = 5.26 cm. In Figure 2b, we also plot the distribution of the wave intensity $|E(y)|^2$ at the output plane with 0.5-iteration. It is

found that the incident wave is mainly focused on the position around the marked holes. However, there are still a few of the electric fields not concentrated on the searched positions. With the increase of the iterations, the concentration of electric fields will become more significant. This is equivalent to the condition that the probability of the searched state increases continuously (approaches to unity) with the increment of the searching time serially. Figure 2c presents the distribution of the output intensity with the beam propagating 1.5-roundtrips within the metamaterial. It is clearly shown that the output microwaves are nearly all concentrated on the marked positions with the corresponding FWHM being d = 1.4 cm. We need to emphasize that the FWHM value of the output intensity is not equal to the real size of the marked space due to the inhomogeneous distribution of the incident beam. Several little side peaks are result of the diffraction effect in the process of iterations. The corresponding snapshot of the field intensity is plotted in Figure 2d. The ratio D/d can be interpreted as the size of the database (N) for a single item search. A straightforward calculation demonstrates that the number of iterations performed on the metamaterial is precisely consistent with the efficiency of the quantum search algorithm $\pi \sqrt{D/d}/4 \approx 1.5$, [36] when the marked items are located. It indicates that the designed metamaterial is capable of implementing the quantum search algorithm. The phenomenon originates from wave interference properties, entanglement is not necessary for the efficiency of quantum searching arithmetic, as noted in refs. [37,38].

The snapshot of the electric field intensity throughout the second metamaterial (with two marked items) is shown in Figure 2e. The output profile is presented in Figure 2f. We can see that only after 0.5-iteration, the incident electric fields

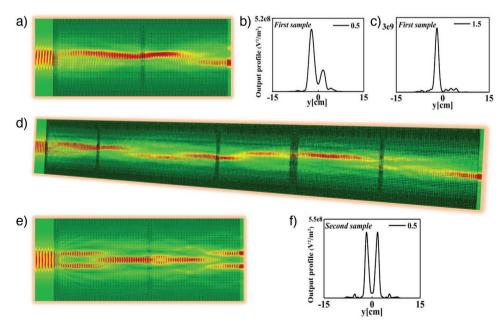


Figure 2. Theoretical simulation of the quantum search algorithm. a,d) The snapshots for the intensity of the incident microwave throughout the first metamaterial functioning as quantum searching simulator with 0.5- and 1.5-iterations, respectively. b,c) Simulation results for the output intensity of the first metamaterial with the incident wave propagating 0.5- and 1.5-roundtrips within the metamaterial, respectively. e) The snapshot for the intensity of the incident wave throughout the second metamaterial with 0.5-iteration. f) Simulation results for the output intensity of the second metamaterial with the incident wave propagating 0.5-roundtrip within the metamaterial.

Keysight M9502A AxleChassis Keysight DS0-Z 254A

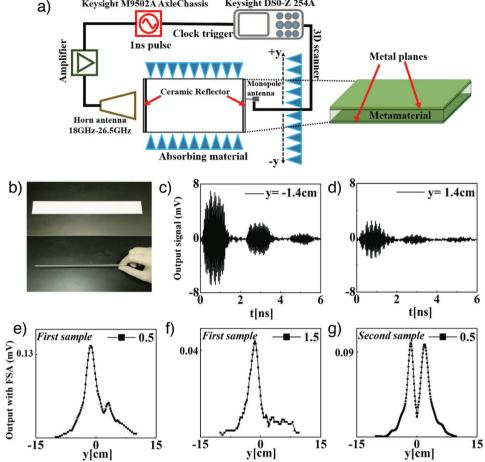


Figure 3. Experimental measurements of the quantum search algorithm. a) The conceptual drawing of the experimental setup. b) Photograph of the ceramic reflector. c,d) Time traces of the output intensities for the first metamaterial at positions of y = -1.4 cm and y = 1.4 cm, respectively. e,f) Experimental results for the profiles of the output intensity of the first metamaterial with 0.5- and 1.5-iterations, respectively. g) Experimental result for the profile of the output intensity of the second metamaterial with 0.5-iteration.

are nearly all concentrated on the two marked spaces. In fact, multiiterations searching processes (such as 2.0-iterations) can also be realized in such a case, which will exhibit $\approx \sqrt{N}$ scaling behaviors as expected from Grover's algorithm. The detailed results are provided in the Supporting Information.

To further validate our design, experimental measurements are carried out. The conceptual drawing of the experimental setup is illustrated in Figure 3a. In experiments, it is possible to reduce the microwave scattering to two dimensions by confining electromagnetic waves between two parallel conducting planes. The microwave cavity is surrounded by the absorbing materials to reduce the experimental errors induced by the optical scatterings. A beam with a near-Gaussian distribution in wavefront can be generated by a standard horn antenna at Ku band. The pulse signals, whose carrier frequency and period are 19.3 GHz and 100 ns, are generated by the arbitrary waveform generator (Keysight M9502A AxleChassis) with the pulse width, 1 ns, being short compared to the roundtrip time (about 2.87 ns), and so that the pulse signals belonging to different iterative times can be resolved by the oscilloscope (Keysight DS0-Z 254A) with the sampling frequency being 80 GHz. And a microwave amplifier (Keysight 83017A) is also used to ensure a big enough signal input for detection. In addition, in order to perform the searching process iteratively, we install two ceramic (Al₂O₃) sheets on both ends of the metamaterial to make the incident pulse travel back and forth within the cavity. Figure 3b presents the photograph of the ceramic sheet. The reflectivity of the ceramic sheet is about 55% with the corresponding thickness being 1 mm (see the Supporting Information). In Figures 3c,d, we plot two typical time traces with the probing pin (monopole antenna fixed on the 3D scanner) locating at y = -1.4 cm and y = 1.4 cm, respectively. Three discrete pulses in time domain, each with a width of about 1 ns, are clearly presented, which correspond to the searching signals for 0.5-, 1.5- and 2.5-iterations, respectively. The interval of the adjacent signals is both nearly 2.87 ns equaling to the time of the pulse travelling back and forth between the cavity mirrors. We can see that the intensities at y = -1.4 cm (marked position) are always larger than that at y = 1.4 cm. This is consistent with the fact that the incident microwaves are focused at the searched position and accumulated in time. We measured the entire beam profile by recording traces, just as in Figure 3c,d, at different positions. It is noted that the bandwidth of the 1 ns pulse signal is about 1 GHz. Consequently, the Fourier spectral



www.advancedsciencenews.com

_ MATERIALS

www.advmat.de

analysis (FSA) is needed to get the intensity of a specific frequency. Combining intensities on different positions, the transverse beam profile of the output signal can be drawn. The evolution of such profiles of different roundtrips shows how the algorithm proceeds.

As shown in Figure 3e,f, the experimental measured output profiles with 0.5- and 1.5-iterations are nearly consistent with the corresponding numerical simulations. The wider peak compared to the numerical solution is the result of the imperfect sample fabrication and minor variation for the incident wave profile compared to the ideal condition. For example, it is very difficult to print perfect air holes with small radii on the veroclear810 layer. On the other hand, the multiitems searching process with the other sample is also measured. As shown in Figure 3g, the incident microwaves are almost concentrated on the two marked positions with 0.5-iteration. The results of multiple tests are consistent. The experimental demonstration indicates that the quantum search algorithm can be simulated successfully using the designed metamaterials, both for cases with single and two marked items.

In summary, we have proposed and designed metamaterials to perform wave-based quantum search algorithm. To the best of our knowledge, no studies have dedicated on this topic before. Our numerical simulations and experiments clearly confirm that the searching efficiency, on such metamaterials fabricated by 3D-printing technology, is the same as quantum computing. Moreover, the general design principle in our device can be applied, in principle, to any wavelength. Apart from implementing Grover's search algorithm, other quantum algorithms can also be simulated based on the similar methods, such as Deutsch–Jozsa algorithm. Our metamaterial approach for an all-optical quantum searching simulator provides a new way to shed light on quantum analog behaviors, which may lead to remarkable achievements in wave-based signal processors.

Experimental Section

3D printing was utilized for the rapid prototyping of 3D models originally generated by a computer-aided design program. The 3D printer (Objet 1000 plus) was controlled with the computer program (Objet studio) in this work. The printing temperature and humidity were 20 ° C and 54%, respectively. The temperature of the printing head was 67 °C. The support materials 249g sup705 and modeling materials 3578g veroclear810 were used. The printing time was 13.27 h. After the completion of the printing process, the support materials were needed to be clear away (water cannons flush tiny support materials) and the modeling materials were needed to be baked. The baking temperature and baking time were 50 °C and 10 h, respectively.

Supporting Information

Supporting Information is available from the Wiley Online Library or from the author.

Acknowledgements

W.Z. and K.C. contributed equally to this work. This work was supported by the National key R&D Program of China under Grant No. 2017YFA0303800 and the National Natural Science Foundation of China (Grant No. 11574031 and 61421001).

Conflict of Interest

The authors declare no conflict of interest.

Keywords

metamaterials, microwaves, quantum search algorithm

Received: July 17, 2017 Revised: September 28, 2017 Published online:

- [1] R. A. Shelby, D. R. Smith, S. Schultz, Science 2001, 292, 77.
- [2] V. G. Veselago, Sov. Phys.-Usp. 1968, 10, 509.
- [3] J. B. Pendry, Phys. Rev. Lett. 2000, 85, 3966.
- [4] N. Fang, H. Lee, C. Sun, X. Zhang, Science 2005, 308, 534.
- [5] J. Valentine, S. Zhang, T. Zentgraf, E. Ulin-Avila, D. A. Genov, G. Bartal, X. Zhang, Nature 2008, 455, 376.
- [6] N. Liu, H. Guo, L. Fu, S. Kaiser, H. Schweizer, H. Giessen, Nat. Mater. 2008, 7, 31.
- [7] T. J. Yen, W. J. Padilla, N. Fang, D. C. Vier, D. R. Smith, J. B. Pendry, D. N. Basov, X. Zhang, *Science* **2004**, *303*, 1494.
- [8] S. Linden, C. Enkrich, M. Wegener, J. F. Zhou, T. Koschny, C. M. Soukoulis, Science 2004, 306, 1351.
- [9] J. B. Pendry, D. Schurig, D. R. Smith, Science 2006, 312, 1780.
- [10] U. Leonhardt, Science 2006, 312, 1777.
- [11] H. Chen, C. T. Chan, P. Sheng, Nat. Mater. 2010, 9, 387.
- [12] A. Poddubny, I. Iorsh, P. Belov, Y. Kivshar, *Nat. Photonics* 2013, 7, 948.
- [13] K. V. Sreekanth, Y. Alapan, M. Elkabbash, E. Llker, M. Hinczewski, U. A. Gurkan, A. D. Luca, G. Strangi, Nat. Mater. 2016, 15, 621.
- [14] O. Hess, J. B. Pendry, S. A. Maier, R. F. Oulton, J. M. Hamm, K. L. Tsakmakidis, *Nat. Mater.* 2012, 11, 573.
- [15] S. Xiao, V. P. Drachev, A. V. Kildishev, X. Ni, U. K. Chettiar, H. K. Yuan, V. M. Shalaev, *Nature* 2010, 466, 735.
- [16] S. H. Lee, M. Choi, T. T. Kim, S. Lee, M. Liu, X. Yin, H. K. Choi, S. S. Lee, C. C. Choi, S. Y. Choi, X. Zhang, B. Min, *Nat. Mater.* 2012, 11, 936.
- [17] M. W. Klein, C. Enkrich, M. Wegener, S. Linden, Science 2006, 313, 502.
- [18] M. Ricci, N. Orloff, S. M. Anlage, Appl. Phys. Lett. 2005, 87, 034102.
- [19] P. Macha, G. Oelsner, J. M. Reiner, M. Marthaler, S. André, G. Schön, U. Hübner, H. G. Meyer, E. Llichev, A. V. Ustinov, Nat. Commun. 2014, 5, 5146.
- [20] P. K. Jha, M. Mrejen, J. Kim, C. Wu, Y. Wang, Y. V. Rostovtsev, X. Zhang, *Phys. Rev. Lett.* **2016**, *116*, 165502.
- [21] N. Yu, F. Capasso, Nat. Mater. 2014, 13, 139.
- [22] A. V. Kildishev, A. Boltasseva, V. M. Shalaev, Science 2013, 339, 1232009.
- [23] M. Khorasaninejad, W. T. Chen, R. C. Devlin, J. Oh, A. Y. Zhu, F. Capasso, *Science* 2016, 347, 1190.
- [24] C. D. Giovampaola, N. Engheta, Nat. Mater. 2014, 13, 1115.
- [25] N. I. Zheludev, Y. S. Kivshar, Nat. Mater. 2012, 11, 917.
- [26] T. Ergin, N. Stenger, P. Brenner, J. B. Pendry, M. Wegener, *Science* 2009, 328, 337.
- [27] R. Liu, C. Ji, J. J. Mock, J. Y. Chin, T. J. Cui, D. R. Smith, Science 2009, 323, 366.
- [28] A. Silva, F. Monticone, G. Castaldi, V. Galdi, A. Alù, N. Engheta, Science 2014, 343, 160.
- [29] A. Pors, M. G. Nielsen, S. I. Bozhevolnyi, Nano Lett. 2014, 15, 791.



www.advancedsciencenews.com

ADVANCED MATERIALS

vww.advmat.de

- [30] Y. Hwang, T. J. Davis, Appl. Phys. Lett. 2016, 109, 181101.
- [31] A. Youssefi, F. Zangeneh-Nejad, S. Abdollahramezani, A. Khavasi, Opt. Lett. 2016, 41, 3467.
- [32] W. Zhang, C. Qu, X. Zhang, J. Opt. 2016, 18, 075102.
- [33] T. Zhu, Y. Zhou, Y. Lou, H. Ye, M. Qiu, Z. Ruan, S. Fan, Nat. Commun. 2017, 8, 15391.
- [34] M. A. Nielsen, I. L. Chuang, Quantum Computation and Quantum Information, Cambridge University, Cambridge, UK 2010.
- [35] P. W. Shor, in Proc. 35th Annual Symp. on Foundations of Computer Science (Ed.: S. Goldwasser), IEEE Computer Society, Los Alamitos, CA 1994.
- [36] L. K. Grover, Phys. Rev. Lett. 1997, 79, 325.

- [37] N. Bhattacharya, H. B. van Linden van den Heuvell, R. J. C. Spreeuw, Phys. Rev. Lett. 2002, 88, 137901.
- [38] J. Böhm, M. Bellec, F. Mortessagne, U. Kuhl, S. Barkhofen, S. Gehler, H. J. Stockmann, I. Foulger, S. Cnutzmann, G. Tanner, Phys. Rev. Lett. 2015, 114, 110501.
- [39] I. L. Chuang, N. Gershenfeld, M. Kubinec, Phys. Rev. Lett. 1997, 80, 3408.
- [40] J. A. Jones, M. Mosca, R. H. Hansen, Nature 1998, 393, 344.
- [41] J. P. Home, D. Hanneke, J. D. Jost, J. M. Amini, D. Leibfried, D. J. Wineland, *Science* **2009**, *325*, 1227.
- [42] B. C. Gross, J. L. Erkal, S. Y. Lockwood, C. Chen, D. M. Spence, Anal. Chem. 2014, 86, 3240.